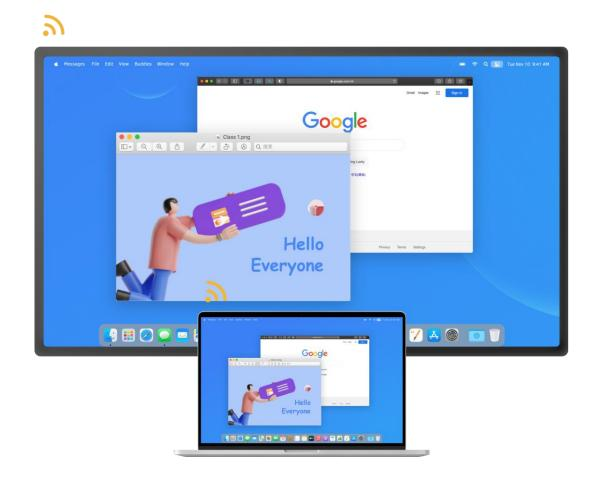
Bytello Share

Product Positioning

Function: Screen Casting Information Sharing

Value: Via wireless connection between devices, efficient and fast information transmission and interaction can be realized



Quick Connection

Various connection options

- Six-digit code to meet **different network segment** requirements.
- Quickly connect by searching for your device, no need to enter codes.

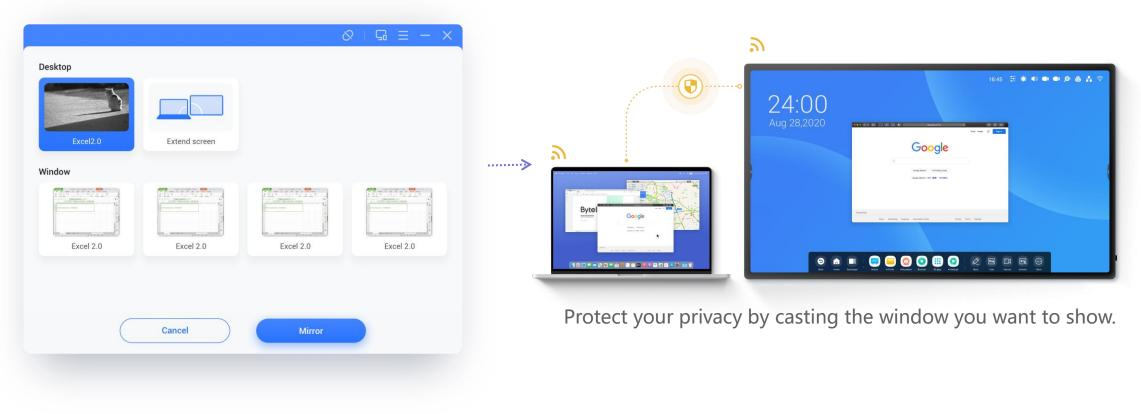
	📑 Bytello Share	$\equiv - \times$				
MAXHUB 🗍 9ZY HTA 📑 🔅 🔹 🏗 🛣 😤 06:21 AM	중 TP-LINK-c	odezjx				
06・21 Mon Juli 18: 2022 ■ Bytelio Share ◆ AAA根本沒有bug_56 ● BytelioShare1392 ● share.bytelio.com	Connect to the same network before enter the connection code. Method 1: Enter six-digit code Switch to advanced code >					
9ZY HTA	Searching for connectable devices					
	D BytelloShare1366	Description BytelloShare1571				
	Description BytelloShare7653					
	Method 2: Select the target de	vice to connect to in the list				
Receiver of IFP						

Sender of my computer

Casting mode

A variety of casting modes are available

- Support to cast the entire desktop, specified window, as an extended screen.
- Protect the privacy of personal devices and avoid exposure to social software or private applications.





Different types of media


•Video



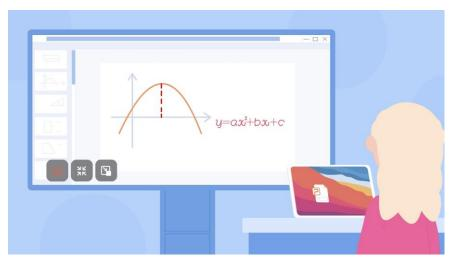
•Photo



•Audio








Bytello | 🗾 Share

Rich widgets

• Provide tools for different media types, users can **flexibly manipulate** the displayed content



Bytello

Share

Touch control

•Support touch function, a client can be controlled by the receiver.



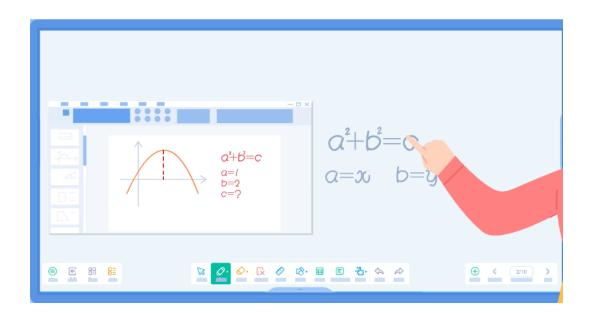


Floating mode

• Pop up the sharing window in the form of a floating window, and users can open a browser/whiteboard, etc., to achieve **multi-application collaboration**.



Support pop-up two floating windows at the same time.



Use a whiteboard to write while projecting the screen.



Sorting mode

• Screens could be repositioned, **flexible layout** to meet the display needs of users in different scenarios.



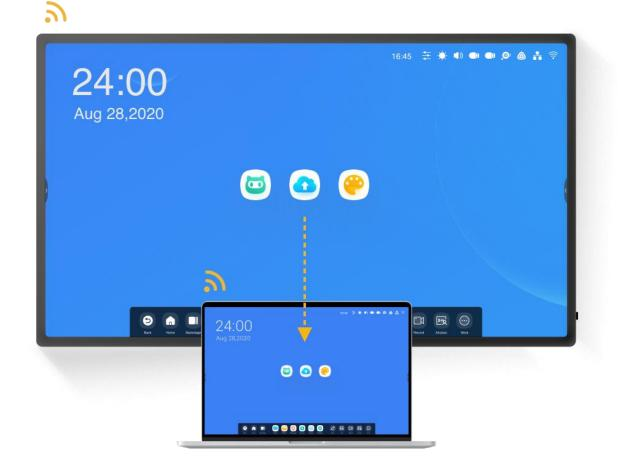
Long press and drag to adjust screen, display in the order you want!



Basic function

Desktop sync

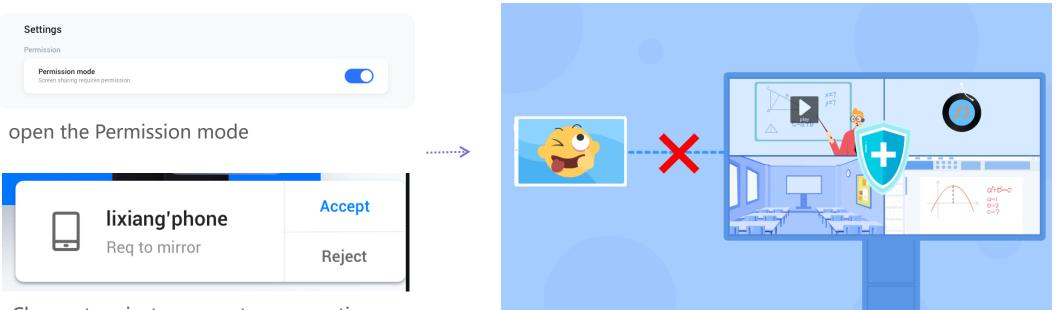
• Synchronize the contents of IFP to personal devices



Safe and reliable

Administrator mode

• Preview screencast content before you choose to accept it.



Choose to reject or accept screencasting according to the real situation



Device Compatibility

Adapt to different systems

• Support Windows、MacOS、ChromeOS、Android、iOS





Device Compatibility

Support multiple connection protocols

- Miracast, AirPlay, Chromecast, no need to install the clients.
- System and driver level developing ability, make us bring the Miracast support even chip platform does not provide such a feature originally.





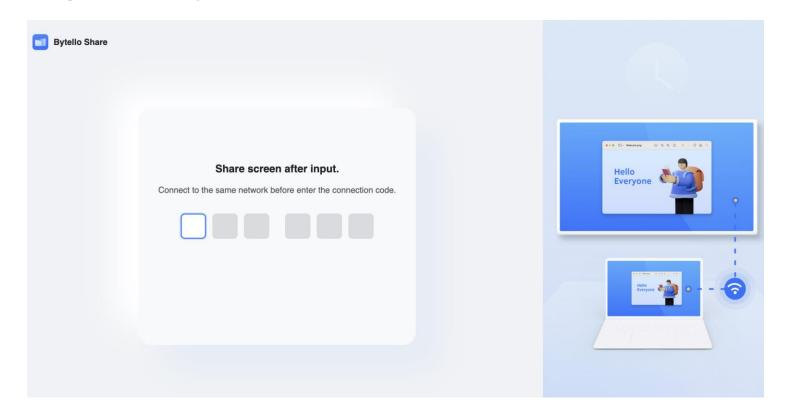
Miracast Touch control

- Support touch function via Miracast, a client can be controlled by the receiver.
- Distinguish between a pen and a finger.
- 10 simultaneous touchpoints.

More screencasting ways

Website casting

 Support casting by website, no need to use a client, enter the URL to connect: https://share.bytello.com/





Basic function

Device management

• Clearly view and manage connected devices

	Device manageme	nt				
Invite to share	wanging's iPhone	Connected	6 🕀	ଛ	0	Disconnect device
	□ daxiong's pc □	Req to mirror	0	~	×	Authorize
		Req to mirror		~	×	
	liangdaochao's	Connected	→	ଛ	U	
	🔊 Miracast	Connected			U	
Send files	🖵 jiangshan's mac	Desktop sync	€ →	ጽ	U	
	nange's phone	Req to RC		~	×	
		Doc sending	∍	ଛ	U	

 invite connected device to share, finish casting


- disconnect all devices
- touch management
- Authorization management
- send files to sender devices



Basic function

Screen copy

• Support to synchronize the screen content of one IFP to multiple IFPs, presenting a better view



1 IFP can be shared with 6 others

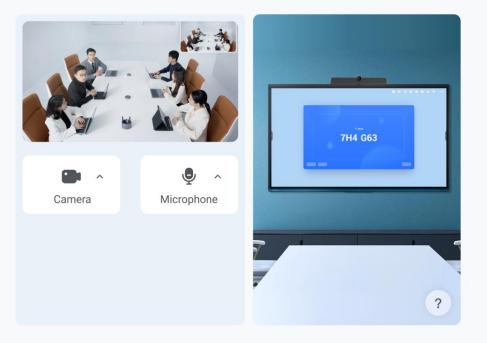


Wirelessly BYOD

• Wirelessly call the camera and microphone of the receiver.



Wirelessly call the camera of the receiver.



•Through Bytello Share, the camera image and sound data of the receiver can be poured into the sender.

•Generate virtual camera and microphone at the sender side.

•Users can choose virtual camera and microphone for meeting in the third-party meeting software.

